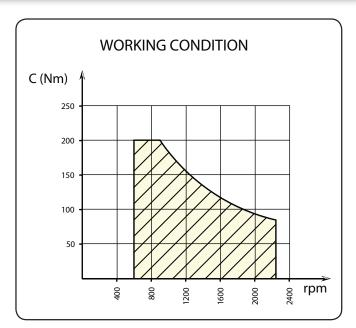
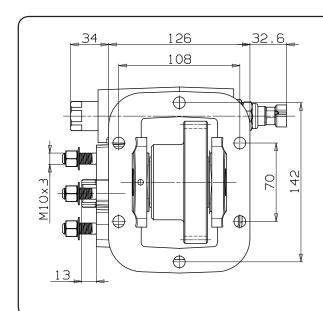
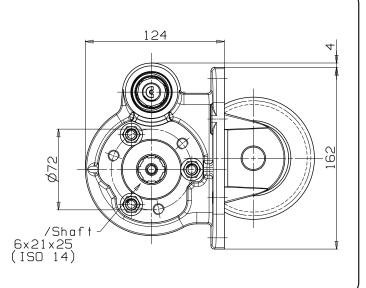


PTO - Mechanical Clutch PTO - PT381









TECHNICAL SPECIFICATION:

Gearbox: Toyota

Max torque: 200 Nm

Mounting side: Side

Output: Rear

Rotation: Clockwise
Weight: 11kg